EASTPORT DISTRIBUTION CENTER

115 Horton Drive Summerville SC, 29483







EASTPORT DISTRIBUTION CENTER

Opportunity Overview

Jones Lang LaSalle is pleased to present for lease Eastport Distribtuon Center; a two-building ±552,240 total square foot master planned logistics park located directly off of highway 78, close to the Nexton Parkway exit of I-26, in the heart of Summerville, SC.

Eastport Distrubution Center is a Class A development featuring state-of-the-art clear heights, column spacing and and LED lighting.





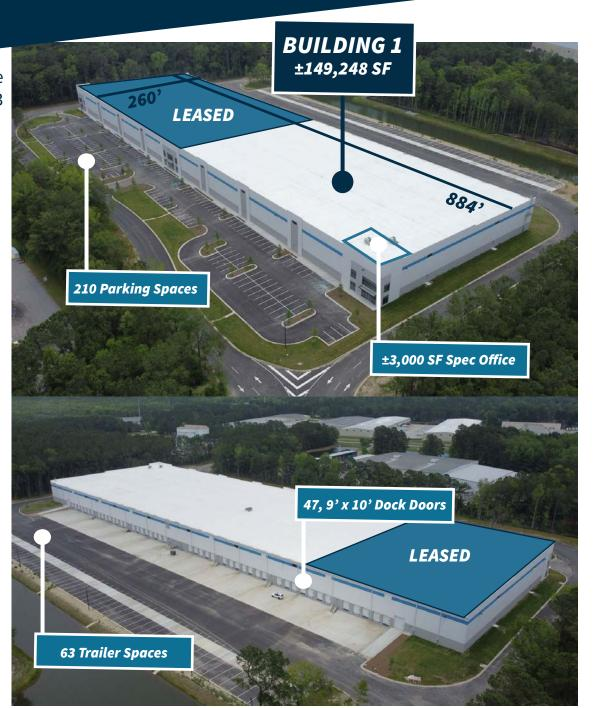




BUILDING 1

115 Horton Drive Summerville SC, 29483

Size:	±149,248 SF
Site Acerage:	±24.1
Dimensions:	260' x 884'
Clear Height:	36'
Column Spacing:	52' x 50' (typical)
Dock Doors:	47, 9' x 10' with (24) 35,000 lbs pit levelers
Format:	Rear load
Drive-In Doors:	(2) 12' x 14'
Trailer Parking:	63
Truck court	185'
Car Parking:	210
Sprinklers:	ESFR sprinkler system
Lighting:	Full LED lighting to 30 FC
Roofing:	R-20 mechnically attached 60 mil TPO roof with NDL warranty included
Floors:	4,000 psi - 6" unreinforced concrete
Electrical:	277/480V, 3-phase 2,000s amp service
Spec office:	±3,000 SF
Zoning:	Light industrial / Dorchester County



BUILDING 2

157 Belgain Way Summerville SC, 29481

Size:	±322,400 SF
Site Acerage:	±24.1
Dimensions:	310' x 1040'
Clear Height:	36'
Column Spacing:	52' x 50' (typical)
Dock Doors:	58, 9' x 10' with (29) 35,000 lbs pit levelers
Format:	Rear load
Drive-In Doors:	(2) 12' x 14'
Trailer Parking:	88
Truck court	185'
Car Parking:	238
Sprinklers:	ESFR sprinkler system
Lighting:	Full LED lighting
Roofing:	R-20 mechnically attached 60 mil TPO roof with NDL warranty included
Floors:	4,000 psi - 7" unreinforced concrete
Electrical:	277/480V, 3-phase 3,000 amps service
Spec office:	±3,000 SF
Zoning:	Light industrial / Dorchester County





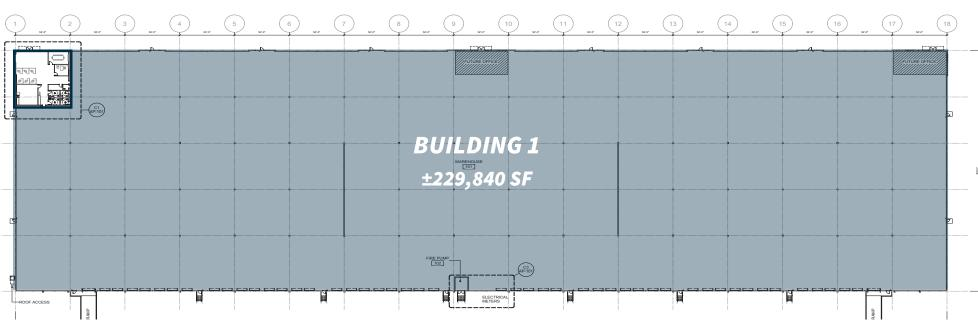







Building 1 Spec office layout ±3,000 SF







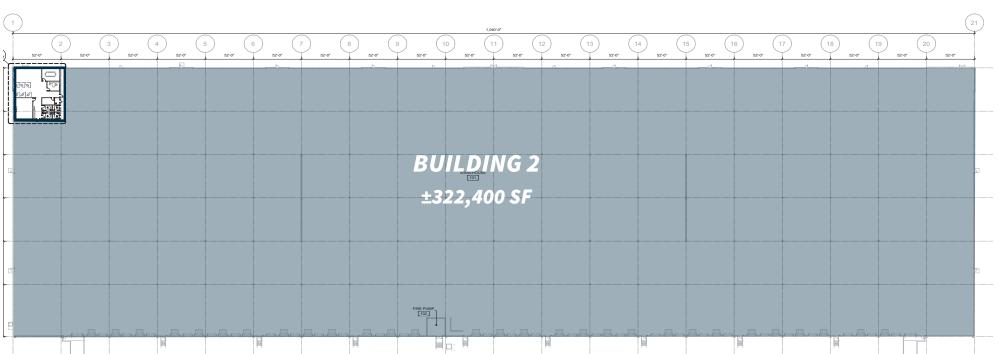


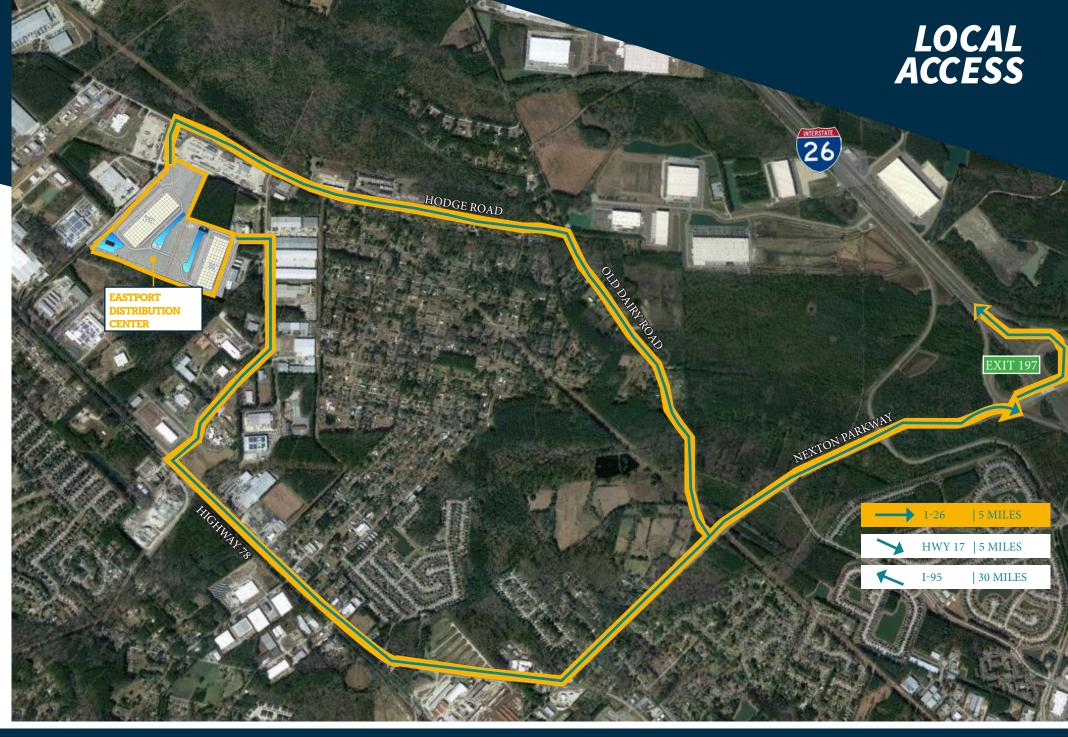




Building 2 Spec office layout ±3,000 SF



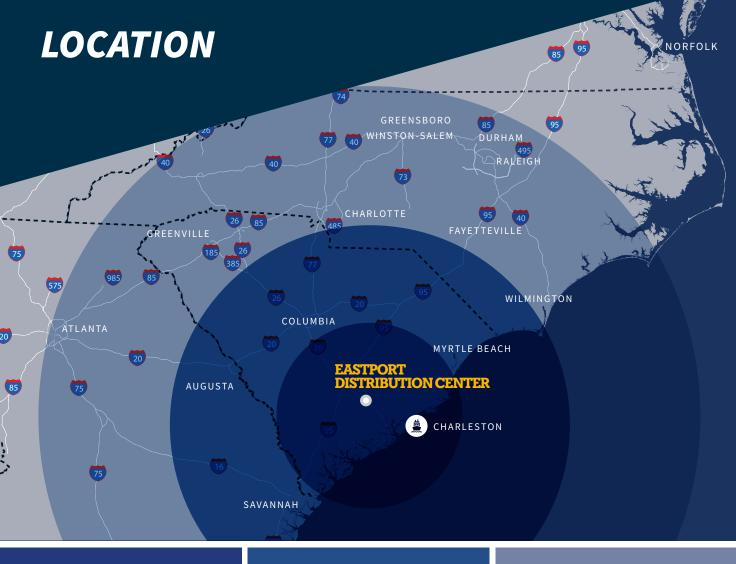












WITHIN 60 MINUTES

BOEING VOLVO MERCEDES CHS AIRPORT LEATHERMAN TERMINAL

WITHIN 120 MINUTES

COLUMBIA, SC MYRTLE BEACH, SC SAVANNAH, GA AUGUSTA, GA

WITHIN 180 MINUTES

GREENVILLE, SC CHARLOTTE, NC WILMINGTON, NA RALEIGH, NC ATLANTA, GA











A thriving industrial base...



5TH **FASTEST-GROWING** COUNTY IN THE STATE



THE AREA PROVIDES MULTI-MODAL TRANSPORTATION **OPTIONS-**RAIL, PORTS, AND THE **CHARLESTON** AIRPORT



ACCESS TO RELIABLE AND ECONOMICAL UTILITY SERVICES TO ACCOMMODATE **DIVERSE OPERATIONS**





80,000+ CIVILIAN LABOR FORCE



Dorchester County

CUSTOMIZED INCENTIVE PROPSOALS AVAILABLE





Exclusive Leasing:

LEE ALLEN +1 843 805 5111 lee.allen@jll.com **KEVIN COATS** +1 843 805 5112 kevin.coats@jll.com

TYLER SMITH +1 843 805 5118 tyler.smith@jll.com





Although information has been obtained from sources deemed reliable, neither Owner nor JLL makes any guarante projections, opinions, assumptions or estimates used are for example only. There may be differences between projected and actual results, and those differences may be material. The Property may be withdrawn without notice. Neither Owner nor JLL accepts any liability for any loss or damage suffered by any party resulting from reliance on this information. If the recipient of this information has signed a confidentiality agreement regarding this matter, this information is subject to the terms of that agreement. ©2022. Jones Lang LaSalle IP, Inc. All rights reserved.



